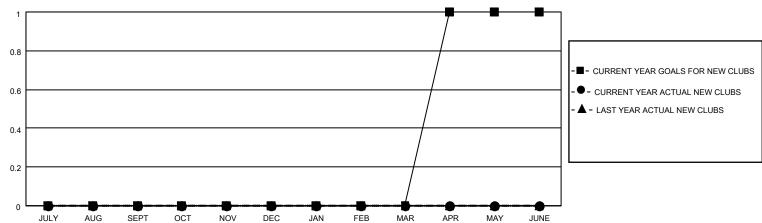
MONTHLY MEMBERSHIP PROGRESS REPORT

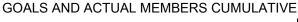
LOCATION PENNSYLVANIA

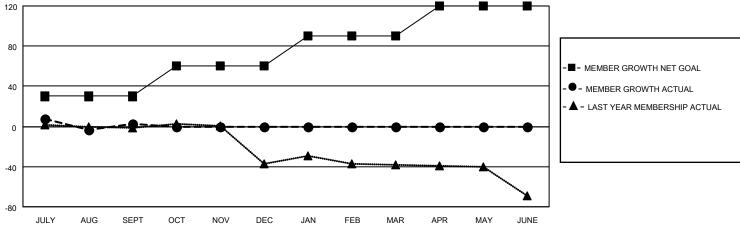
District 14 T

Clubs RESULTS FOR 2022-2023				Members RESULTS FOR 2022-2023			
JULY/AUG/SEPT	0	0	0	JULY/AUG/SEPT	30	26	21
OCT/NOV/DEC	0	0	0	OCT/NOV/DEC	30	0	0
JAN/FEB/MAR	0	0	0	JAN/FEB/MAR	30	0	0
APR/MAY/JUNE	1	0	0	APR/MAY/JUNE	30	0	0

GOALS AND ACTUAL NEW CLUBS CUMULATIVE







DROPPED CLUBS: 0		13 CLUBS OF 38 ADDED 1 OR MORE NEW MEMBERS	GENDER DISTRIBUTION		
		WORE NEW WEINDERS	MALE	804 (68.08%)	
			FEMALE	377 (31.92%)	
DROPPED MEMBERS			NON BINARY	0 (0.00%)	
			PREFER NOT TO ANSWER 0 (0.00%)		
DECEASED	4				
CLUB CANCELLED	0	CLICK HERE FOR CUMULATIVE	TOTAL FAMILY UNIT MEMBERS	270	
OTHER	17	MEMBERSHIP DATA			
TOTAL	21		FAMILY MEMBERS PAYING HALF DUES 138		

Results as of: 9/30/2022